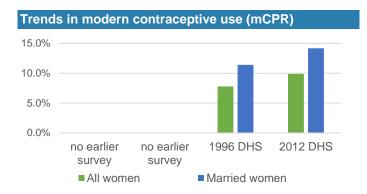
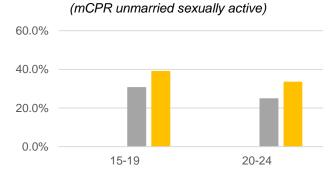
Comoros DHS Analysis of Trends in Use of Modern Contraception



Annual Growth Rates for mCPR (% pts per year)

	All	Married
1996 to 2012	0.13%	0.18%
n/a		
n/a		





How is mCPR changing: age

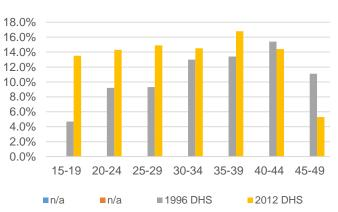
n/a

n/a

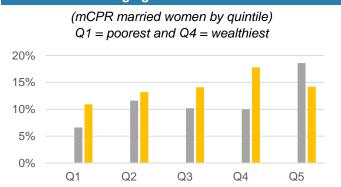
(mCPR married women by 5-year age group)

■1996 DHS

■2012 DHS



How is mCPR changing: wealth



How is mCPR changing: education

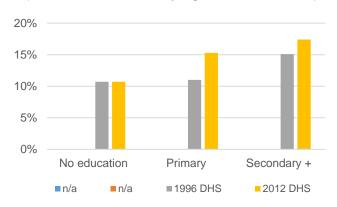
n/a

■ n/a

(mCPR married women by highest level education)

■ 1996 DHS

■2012 DHS



How is mCPR changing: urban v rural method mix

(mCPR married women by residence & method type)

