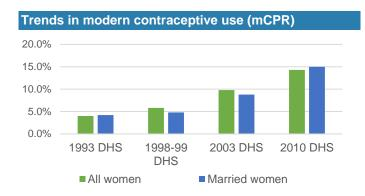
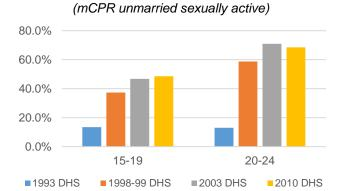
# **Burkina Faso DHS Analysis of Trends in Use of Modern Contraception**



## Annual Growth Rates for mCPR (% pts per year)

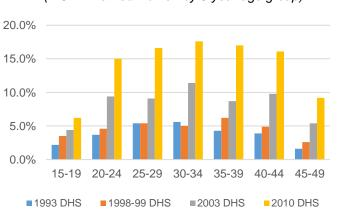
	All	Married
2003 to 2010	0.64%	0.89%
1998.5 to 2003	0.89%	0.89%
1993 to 1998.5	0.33%	0.11%

# How is mCPR changing: unmarried youth



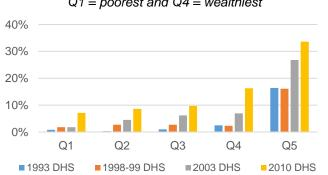
# How is mCPR changing: age

(mCPR married women by 5-year age group)



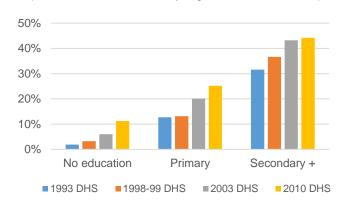
## How is mCPR changing: wealth

(mCPR married women by quintile) Q1 = poorest and Q4 = wealthiest



#### How is mCPR changing: education

(mCPR married women by highest level education)



## How is mCPR changing: urban v rural method mix

(mCPR married women by residence & method type)

