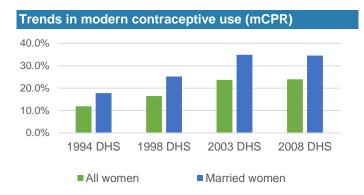
# **Bolivia DHS Analysis of Trends in Use of Modern Contraception**

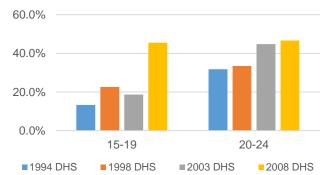


## Annual Growth Rates for mCPR (% pts per year)

	All	Married
2003 to 2008	0.06%	-0.06%
1998 to 2003	1.44%	1.94%
1994 to 1998	1.15%	1.85%

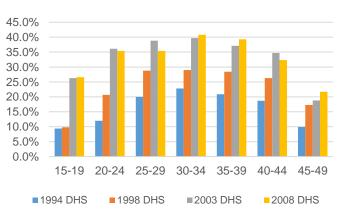
# How is mCPR changing: unmarried youth

(mCPR unmarried sexually active)



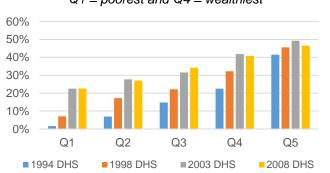
#### How is mCPR changing: age

(mCPR married women by 5-year age group)



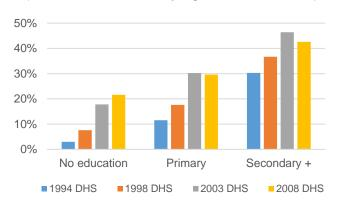
## How is mCPR changing: wealth

(mCPR married women by quintile) Q1 = poorest and Q4 = wealthiest



#### How is mCPR changing: education

(mCPR married women by highest level education)



# How is mCPR changing: urban v rural method mix

(mCPR married women by residence & method type)

